## 2023

## PRODUCT GUIDE





**EASY DIRECT TANK REPLACEMENT** 

**EZ SERIES** 



## **Table of Contents**

4	Featured	Product:	Hybrid	Hot
---	----------	----------	--------	-----

6 NRCR

**10** EZ Series

12 EZTR Bundles

16 NRCB

**18** Commercial Rack Systems

20 Commercial Wifi Adapter

22 High Efficiency Models

24 Mid Efficiency / Commercial Models

26 Temperature Rise / Gas Sizing Charts

28 Accessory Compatibility Chart

29 Accessories

32 PVC Vent Accessories

34 Single Wall Vent / Single Wall Vent Accessories

38 Single Vent

39 Concentric Vent

41 Concentric Vent Kits

42 New Noritz Support Site / Noritz University

43 ProCard +





# Introducing The First Tankless And Tank Combo From Noritz

The NEW Hybrid Hot Series by Noritz® brings together the storage of a standard tank with the power and efficiency of a tankless to take on any commercial hot water demand.


Combined to meet the hot water requirements of businesses, the Hybrid Hot Series by Noritz® utilizes the latest in tankless and tank storage technologies to create a powerful and reliable solution for business owners. The Hybrid Hot also offers common venting for multiple units to ensure endless hot water is always available.

Noritz is proud to present our latest innovation in tankless technology.

#### **Performance**

Approved Gas Types	Natural Gas or Propane					
Efficiency	ALERI CERTIFIED 0.96 UEF					
	Ratings not certified by AHRI	98% Thermal Efficiency				
First Hour Rating	317 GPH					





Hyb	orid Hot Series I	oy Noritz®		
Due de et Nevels eu		NHH199100-1-NG		
Product Number		NHH199100-1-LP		
Installation Location		Indoor		
Working Pressure	Water	15 - 150 psi		
	Gas	NG: 3.5 - 10.5" LP: 8.0 - 14.0"		
Connection Size	Cold Water	NPT 1-1/2"		
	Hot Water	NPT 1-1/2"		
	Return (Recirc)	NPT 3/4"		
	Gas	NPT 3/4"		
Vent	Туре	DV / SV		
	Size	2" / 3"		
	Max Length	2": 65' / 3": 150'		
	Common Vent	Yes (Up to 6 Units)		
Dimensions		H: 67 <sup>3/4*</sup> W: 28" D: 43 <sup>1/4*</sup>		
Weight		544 lbs.		
Power Supply		120 VAC (60Hz)		
Tank Capacity		119 Gallons (Cement Lined)		
Tankless Capacity		18,000 - 199,900 BTUh		
Temperature Setting		100 - 185°F (37 - 85° C)		

#### **Features**

#### The Best of Tank and Tankless

With an endless supply of hot water, lower pressure drop, and no limitation of hot water flow rate, the Hybrid Hot Series by Noritz® combines features of both technologies to provide the most reliable hot water delivery system to date for commercial applications.

#### **Faster Hot Water Recovery**

The Hybrid Hot offers the best BTU possible at the quickest rate, providing businesses with energy savings and more. Thanks to its larger pump, hot water recovery speed with the Hybrid Hot is faster than other tank and tankless combinations.

#### **Cement Lining**

With no anode rod and a greater warranty than other tanks on the market, our tank also features cement lining for superior corrosion resistance.

#### **Continuous Hot Water Delivery**

If your tank suddenly runs out of hot water, no need to worry. The Hybrid Hot Series by Noritz® can continue to provide hot water using the paired NCC199CDV tankless even after your stored supply is depleted\*.

#### **Recovery Capacity**

Product Approx.	Max Input				GI	PH (LPI	H) vs Te	mpera	ture Ri	se				
Number	Capacity	(Btu/hr)	30°F	40°F	50°F	60°F	70°F	80°F	90°F	100°F	110°F	120°F	130°F	140°F
NHH199100	119 Gal	199,900	780	585	468	390	334	292	260	234	213	195	180	167

<sup>\*</sup>Hot water capabilities are limited





#### **Integrated Recirculation Pump**

The NRCR Residential Condensing Tankless Water Heater uses a fully integrated pump to keep hot water close to even the farthest outlet in the home, minimizing the wait and, therefore, the waste of unused potable water down the drain.

#### **Technical Specifications**

Тес	h Specs	NRCR92DV	NRCR111DV			
GQ F	Reference Number	GQ-C2660WXQ-FF US	GQ-C3260WXQ-FF US			
	BTU Input Range	18,000 - 165,000	18,000 - 199,900			
Mi	n / Max Flow Rate	0.5 GPM - 9.2 GPM	0.5 GPM - 11.1 GPM			
	30°F	9.2 GPM	11.1 GPM			
Flow Rate	45°F	7.1 GPM	8.7 GPM			
ut 21	80°F	4.0 GPM	4.9 GPM			
	Dimensions	27" (Height) x 18.5" (V	Nidth) x 14.1" (Depth)			
	Weight	73	lbs.			
	Water Inlet	3/	4"			
Connection	Hot Water Inlet	3/	4"			
Sizes	Gas Inlet	3/4" (1/2" up to 60ft.)	3/4" (1/2" up to 40 ft.)			
	Condensing Drain	1/2" Threaded				
	Freeze Protection	Yes, pump circulation	on + resistance heat			
	UEF	0.95	0.96			
	Warranty		on Heat Exchanger, & 1 year reasonable labor			
	°F Mode	100-140° (In 5° Int	ervals) (9 Options)			
Temp Settings	°C Mode	37-48°C (In 1°C Intervals), 50-60°C (In 5° Intervals) (15 Opt ions)				
	Recirc Lengths	200 feet (1/2")	/ 500 feet (3/4")			
	Venting Lengths	2" PVC (65 feet), 3" PVC (150 feet) or Flex Vent (35 feet)				
	Wifi Compatible	Ye	es			

## NRCR

NORITZ RESIDENTIAL CONDENSING RECIRCULATION

The Noritz NRCR series offers the latest cutting edge recirculation technology in a tankless water heater. This unit is equipped with high quality stainless steel heat exchangers for extreme corrosion and thermal stress resistance, giving your tankless a longer lifespan. In addition, a recirculation pump comes integrated with the unit to give you hot water faster and without the wait.



#### **Features**

In addition to a new integrated recirculation pump, Noritz has redesigned and reformulated the heart of what makes the tankless work - The Heat Exchanger. By using a special stainless steel blend the heat exchanger has not only gained better efficiency, but also SUPERIOR durability.

- » 15 Year Heat Exchanger Warranty
- » Steady BTU Mode
- » Integrated Recirculation Pump
- » High Quality Stainless Steel Heat Exchangers
- » Best-in-Class Thermal Efficiency
- » Improved Smart Scheduling Interface
- » CA Title 24 Compliant
- » Easier Serviceability
- » On-Demand Mode
- » Heat Shrink Durability
- » Flex Vent Capable



## Industry Leading Warranty

The NRCR features a 15 year warranty on its heat exchangers, which is one of the best warranties on a tankless with an integrated pump.

## Steady BTU Mode

An industry first, the NRCR's revolutionary burner control eliminates issues with high incoming water temperature in the summer by reducing effective BTU output to less than 5 KBTU.

#### 2 Best-In-Class Efficiency

The NRCR helps reduce harmful emissions by featuring some of the best UEF ratings in the tankless market.

## **5** Integrated Recirculation Pump

Built with an integrated pump allowing a 1/2" loop with a length of up to 200 feet (or 3/4" up to 500 feet), the longest in the industry.

#### Re-engineered Heat Exchanger

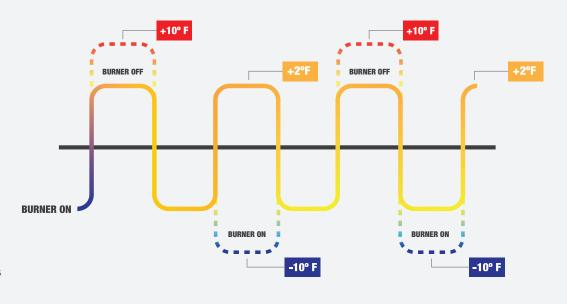
The NRCR's heat exchangers are composed of high quality stainless steel and designed for easier serviceability.

## **Featured Modes**

Equipped with a variety of customizable modes, the Noritz NRCR helps you simplify and personalize your home's hot water usage.

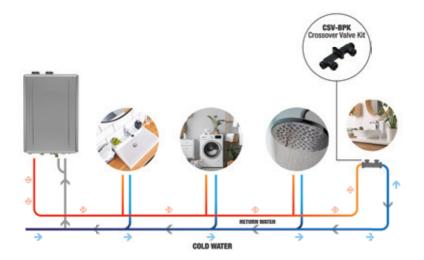


An industry first, the NRCR's revolutionary burner control eliminates issues with high incoming water temperature in the summer by reducing effective BTU output to less than 5 KBTU. This prevents water temperature fluctuations while keeping your tankless running efficiently.



#### **Crossover Mode**

Is your home missing a return line? Now you can experience home recirculation with the NRCR's Crossover Mode. Utilizing our Crossover Kit (Item# CSV-BPK, sold separately), you can enjoy the full benefits of a recirculation line without the need to install additional piping in your home.



#### **Full Recirculation**

Built with an integrated pump, the NRCR brings your home hot water faster than ever by utilizing your dedicated return line.



## Accessories

Get ultimate comfort and control out of your NRCR when paired with any of our additional accessories.



#### Outdoor Vent Kit

VC-6-1

Our new plastic outdoor vent cap is now easier to install and features a new elegant design. Compatible with EZ, NRCR, and NCC199CDV models.



## 2" SV Conversion Kit

SV-CK-2-1

Upgraded for 2022, our 2" single vent conversion kit upgrades direct vent (DV) installs to non-direct vent (SV) operation



#### **Crossover Kit**

CSV-BPK

Our crossover kit brings recirculation to homes without a return line. Set your NRCR to crossover mode after installation and your home is ready for faster, hot water.



#### Universal Concentric Termination Kit

PVC-UCVK

The universal concentric vent kit allows for versatile venting installation for your tankless unit. It provides an up-and-out horizontal termination option for all EZ, NRCR, NCC199CDV, and NRCB Models

#### Wireless On-Demand Button Kit For NRCR Series

Want to offer instant hot water with the press of a button? We've got you covered. The latest additions to the Noritz NRCR accessory line-up include a wireless on-demand button kit, an optional motion sensor, and an extra wireless transmitter. The featured products allow full utilization of the NRCR's on-demand recirculation system. Endless hot water just got easier.



1 x Wireless Motion Sensor

#### Wireless Motion Sensor

WLB-MS

Activate your tankless water heater from anywhere in your home when you come in range of the sensor.



1 x Receiver

## Wireless On-Demand Button Kit

WLB

Activate the NRCR's on-demand recirculation mode with this Title 24 compliant wireless push button. Kit contents include 2 wireless transmitters, wireless receiver, and a signal connector.



2 x Transmitters

1 x Transmitter

#### **Extra WLB Transmitter**

WLB-ET

One additional transmitter for WLB wireless on-demand button kit.

#### **Additional NRCR Accessories**

MODEL NO.	CONTENTS	QTY
EZ2-CK-1	Flex Vent 2" Conversion Kit	1
EZ2-FVK-1	2" Flex Vent Kit (25 ft.)	1
EZ2FVK-2-1	2" Flex Vent Kit (35 ft.)	1
NC-1W	Wall Hanging Residential Condensate Neutralizer Kit	1
IHK-GB	On Demand Button	1
IHK-RS	On Demand Switch	1
PC-10S	Pipe Cover	1
PVC-#LPT	Low Profile Termination Vent	1
RC-9018M	Remote Controller (To set timer manually)	1



## **EZ SERIES**

The Noritz EZ Series is the industry leader in tankless. Featuring top mounted connections to accommodate any installation scenario and manufactured with the highest quality materials, the EZ Series line is built to keep your home with hot water for years to come. Our industry-leading 25 year warranty is also just another reason why the EZ Series is the preferred choice for homeowners.



#### **Technical Specifications**

GQ Reference Number   GQ-C2860WX-FF US   GQ-C3260WX-FF US	Те	ch Specs	EZ98DV	EZ111DV		
Min/Max Flow Rate   0.5 GPM / 9.8 GPM   0.5 GPM / 11.1 GPM	GC	Reference Number	GQ-C2860WX-FF US	GQ-C3260WX-FF US		
Dimensions (Inches)   27.0 x 18.5 x 14.1   27.0 x 18.5 x 14.1		Min./Max. BTUh	18,000 - 180,000	18,000 - 199,900		
Weight (lbs)   70 lbs.   70 lbs.   70 lbs.   0.96   0.96		Min/Max Flow Rate	0.5 GPM / 9.8 GPM	0.5 GPM / 11.1 GPM		
Nax. Hot Water Capacity   35°F Rise: 9.8 GPM   35°F Rise: 11.1 GPM	ı	Dimensions (Inches)	27.0 x 18.5 x 14.1	27.0 x 18.5 x 14.1		
Max. Hot Water Capacity   35°F Rise: 9.8 GPM   35°F Rise: 11.1 GPM		Weight (lbs)	70 lbs.	70 lbs.		
Water Inlet		UEF	0.96	0.96		
Hot Water Outlet   3/4"   3/4"   3/4"	Max.	Hot Water Capacity	35°F Rise: 9.8 GPM	35°F Rise: 11.1 GPM		
Gas Inlet		Water Inlet	3/4"	3/4"		
(1/2 in. up to 50 ft.)   (1/2 in. up to 40 ft.)     Temp. Settings		Hot Water Outlet	3/4"	3/4"		
Temp. Settings 100-140°F (In 5° intervals) (In 5° intervals)  Default Temp. Option 120, 125, 130, 140°F 120, 125, 130, 140°F  Warranty 25 Year Heat Exchanger, 5 year warranty on parts & 1 year reasonable labor  Ultra Low NOx Yes Quick Connect Yes Remote Included Yes Wifi Compatible Yes High Altitude Approved Ves (OD or DV Install Only) Yes (OD or DV Install Only)  PVC 2" or 3"  Energy Star			′	-7		
Temp. Settings (In 5° intervals) (In 5° intervals)  Default Temp. Option 120, 125, 130, 140°F 120, 125, 130, 140°F  Warranty 25 Year Heat Exchanger, 5 year warranty on parts & 1 year reasonable labor  Ultra Low NOx Yes Quick Connect Yes Remote Included Yes Wifi Compatible Yes High Altitude Approved Up to 10,000 ft.  Mobile Home Approved Yes (OD or DV Install Only) Yes (OD or DV Install Only)  PVC 2" or 3"  Energy Star		(1/2 in. Capable)				
Warranty  25 Year Heat Exchanger, 5 year warranty on parts & 1 year reasonable labor  Ultra Low NOx  Yes  Quick Connect  Remote Included  Yes  Wifi Compatible  High Altitude Approved  Mobile Home Approved  PVC  2" or 3"  Energy Star		Temp. Settings				
Warranty 5 year warranty on parts & 1 year reasonable labor  Ultra Low NOx  Quick Connect Yes  Remote Included Yes  Wifi Compatible High Altitude Approved Mobile Home Approved Yes (OD or DV Install Only) PVC 2" or 3"  Energy Star Yes	D	efault Temp. Option	120, 125, 130, 140°F	120, 125, 130, 140°F		
Quick Connect Yes  Remote Included Yes  Wifi Compatible High Altitude Approved Mobile Home Approved Yes (OD or DV Install Only) PVC 2" or 3"  Energy Star Yes		Warranty	<b>3</b> ,			
Remote Included Yes Wifi Compatible Yes High Altitude Approved Mobile Home Approved  PVC  2" or 3"  Energy Star  Yes		Ultra Low NOx	Y	'es		
Wifi Compatible Yes High Altitude Approved Up to 10,000 ft.  Mobile Home Approved Yes (OD or DV Install Only) Yes (OD or DV Install Only)  PVC 2" or 3"  Energy Star Yes		Quick Connect	Y	'es		
High Altitude Approved  Mobile Home Approved  PVC  Up to 10,000 ft.  Yes (OD or DV Install Only)  Yes (OD or DV Install Only)  Yes (OD or DV Install Only)  Yes  Yes		Remote Included	Y	'es		
Mobile Home Approved Yes (OD or DV Install Only) Yes (OD or DV Install Only)  PVC 2" or 3"  Energy Star Yes		Wifi Compatible	Y	'es		
PVC 2" or 3"  Energy Star Yes	Hig	h Altitude Approved	Up to 1	0,000 ft.		
Energy Star Yes	Мо	bile Home Approved	Yes (OD or DV Install Only)	Yes (OD or DV Install Only)		
<u> </u>		PVC	2" (	or 3"		
Pump Kit Compatible Yes		Energy Star	Yes			
	Р	ump Kit Compatible	Yes			

#### **Unmatched Performance**


#### **Now With The Industry's Best Warranty**

We believe in our product and want homeowners to have the latest and greatest tankless technology available. That's why Noritz has done what no one else has in the tankless industry: We've backed our EZ Series with a 25 year warranty. For more information, visit www.Noritz.com/EZWarranty



#### 25 Year Limited Warranty on Heat Exchanger

The heat exchanger of your Noritz EZ Series comes with an unmatched 25 year warranty, covering the most vital component of your tankless.



## 1 Top Mounted Water Connections

Top mounted connections allow for previous water lines to be reconnected faster.

## New Steady BTU Mode

SBTU mode eliminates issues with high incoming water temperature in the summer by reducing effective BTU output to less than 5 KBTU, preventing water temperature fluctuations while keeping your tankless running efficiently.

## Dual High Grade Stainless Steel Heat Exchangers

Featuring greater resistance to corrosion and buildup, keeping your system running for years to come.

## Wireless Capability

Combined with the Noritz Connect app, users have control of all heater functions and diagnostic tools.

#### 1/2" Gas Line Compatible

Compatible with most installations, the 1/2" gas line is found underneath the unit for a more convenient install.



# EZTR BUNDLES

#### **All-In-One Residential Tank Replacement Bundle**

The Noritz EZTR bundles include select accessories to help get you up and running with your installation. Each model is designed for different water demands for residential applications.



#### EZTR50 **Tankless Bundle**

The EZTR50 package comes with an EZ98DV tankless. plus all the aforementioned components, for replacement of a 50-gallon tank water heater.



The EZTR75 package contains an EZ111DV tankless, plus all the aforementioned components, for replacement of a 75-gallon tank water heater.

Bag 1



#### EZTR40 **Tankless Bundle**

The EZTR40 package is designed for quick and direct indoor replacement of 40-gallon tank water heaters.

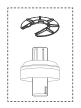
#### **All Parts Needed for** Installation Included

Each EZTR50 and EZTR75 bundle includes the heater itself, a flex vent conversion kit (25 feet of 2-inch flex), an isolation valve kit, and a startup guide. The EZTR40 also comes with a heater, vent kit, and service valves.





Bag 2



2" Flex Vent





Bag 3

Rigid 45 Elbow







Flex Vent 2'







Aluminum Flex

#### Vents Through Existing, Round 3" Or 4" B-Vent

#### 2" Flex

#### PVC, 2" Flex, OD or SV Convertible


### **Tech Specs**







2TR75 260WX-FF US ertible Vent 18.5 x 14.1 0 lbs. 0 - 199,900 0.96					
18.5 x 14.1 0 lbs. 0 - 199,900					
18.5 x 14.1 0 lbs. 0 - 199,900					
0 lbs. 0 - 199,900					
) - 199,900					
·					
0.96					
1 GPM					
n. up to 40 ft.)					
GER WARRANTY able labor					
1 / 11.1 GPM					
Yes					
del EZTR75)					
2					



## **EZ SERIES**

#### **Accessories**

The Noritz EZ Series adapts to your installation needs, providing professional installers and their homeowner-customers with a wider range of tankless options, covering the majority of residential, tank-replacement opportunities. Choose the way you install the EZ98 or EZ111 with any of these available accessories. Tackle a wide variety of install scenarios with the most versatile tankless on the market.



#### **New for 2023**

No Roof Kit

#### NRK-1

The new Noritz No-Roof Kit provides a new venting option by eliminating the need to climb onto the rooftop to complete your installation. The kit also comes with all materials needed, cutting down further install time and material waste.



#### **Single Vent**

2" SV Conversion Kit

#### **SV-CK-2-1**

Upgraded for 2022, our 2" single vent conversion kit upgrades direct vent (DV) installs to non-direct vent (SV) operation



#### **Outdoor Installation**

Outdoor Vent Cap **VC-6-1** 

The Outdoor Vent Kit allows for outdoor installations of your EZ Series tankless. Our new plastic outdoor vent cap is now easier to install and features a new elegant design.




#### **Direct Vent**

Utilizing 2" PVC

Additional Optional Accessories: PVC concentric horizontal termination kit

PVC-2CT (2" PVC) PVC-3CT (3" PVC)



### **EZ SERIES Flex Vent Kits**

Available in both 25 and 35 feet, our flex vent kits are designed to bring homeowners more installation versatility and come with all the necessary parts making it easy to install the Noritz EZ Series of your choice.

#### **EZTR 2" Flex Vent Kit (25 Feet)**

Accessories required for this install:



#### EZTR 2" Flex Vent Kit (35 Feet)

Accessories required for this install:

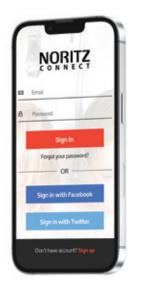


### **Wirelessly Control** Your Noritz Tankless

Wireless control for your Noritz tankless is now at your fingertips. Set water temperatures and perform troubleshooting from your mobile phone when you pair our wireless adapter and Noritz Connect app today!



**NWC-ADAPTER** Wireless Adapter



## **NORITZ®**

CONNECT

25 Ft. Flex Vent Included

Pair our NWC-Adapter with the Noritz Connect App for wireless control of your tankless water heater.

For more information visit WIFI.NORITZ.COM



#### **Combination Boiler**

# NRCB

#### NRCB180 | NRCB199

Most combination boilers prioritize the call for hot water while your home is being heated. This causes your home heating to go cold while things like the shower are running. The NRCB is the industry's first to be able to handle both simultaneously to provide ease and comfort.





### **Technical Specifications**

Model		NRCB180DV NRCB199DV					
GQ Reference Nu	mber	GHQ-C2801WX-FF US	GHQ-C3201WX-FF US				
Gas Input Rate (Domestic Hot	Max	180,000 BTUh	199,900 BTUh				
Water Mode)	Min	18,000 BTUh	18,000 BTUh				
Gas Input	Max	100,000 BTUh	120,000 BTUh				
(Heating Mode)	Min	18,000 BTUh	18,000 BTUh				
Hot Water	35° F Rise	9.8 GPM	11.1 GPM				
Capacity Flow Rate	45°F Rise	7.5 GPM	8.4 GPM				
Flow Rate	80°F Rise	4.3 GPM 4.7 GPM					
Installation		Indoor / Outdoor with VC	K-NRCB (sold separately)				
Flue System		Sealed Combustion Direct Vent, Single Vent					
Gas Pressure	NG	3.5" WC-10.5" WC					
das Fressure	LP	8.0" WC-	14.0" WC				
	Primary	SS316L (A	Austenite)				
Heat Exchanger	Secondary	SS316L (	Austenite)				
Treat Exchange	Plate Type Heat Exchanger	SCR (Austenite)* *Stress Corrosion Resistant					
DHW Heating Prior	rity	Simultaneous Heating and Domestic Capa					
AFUE		95%					

## The New Hero in Home Heating and Hot Water

Homeowners will enjoy the improved comfort made possible by the unit's simultaneous¹ ability to heat domestic water and room space. No longer will the possibility exist of a shower impacting room temperature.

#### **Features**

- » Corrosion Resistant
- » Self Regulating Flow
- » 2" and 3" PVC, CPVC and PP Venting Capable
- » 11:1 Turn down Ratio
- » 1/2 Inch Gas Line Capable
- » High Grade Stainless Steel Heat Exchangers
- » Outdoor Temperature Reset Sensor
- » External Pump Terminal
- » Scalding Prevention for DHW Safety
- » Up to 11.1 GPM
- » High Capacity Internal Pump
- » Maintains Set DHW Temp. in All Conditions
- » Simultaneous DHW and Heat1
- » Larger hot water demand can be connected with EZ Series



## All Stainless Steel Heat Exchangers (3 Total)

Made with high quality stainless steel, these main components are built to last and bring you years of heating and hot water.

## Ultra Low Emissions By Premix Burner

The NRCB's Premix Burner help eliminate harmful emissions into the environment.

## High Delivering Capacity Of DHW (Max 199k / 180k BTUh)

High delivery capacity ensures your home is never without hot water again.

## Simultaneous Operating Of DHW And Heating<sup>1</sup>

The NRCB is the industry's first tankless combi boiler to offer simultaneous DHW and home heating.

## Stability And Quick Temperature Control Of DHW And Heating

Prevent temperature spikes with our built-in stability and quick temp control.



## **Commercial Rack System (CR)**

Noritz offers a commercial water heating solution that gives you all the benefits of tankless water heaters in one easy to install pre-fabricated package. Ideal for an existing or planned boiler and storage tank replacement, the Noritz Commercial Rack (CR) system (formerly CWHS) is made to provide a true alternative or supplement to the old storage tank setup.



#### **Efficiency**

Each CR system comes standard with the ultra-efficient NCC199CDV model unit, rated at 0.96 UEF. Fully modulating, with turn-down ratios of up to 67:1², the CR system provides exceptional energy savings potential over a storage tank set up. With all of these benefits plus the Noritz trademark quality, the Noritz CR system provides a true business-friendly replacement for any existing system.

Floor mounted racks only
With one 6 unit system CR rack. Multiple racks can be
combined together to get turndown ratios of up to 300:1 with
24 units and the SC-401-24M system controller.



#### Redundancy

Built-in redundancy from using multiple Noritz water heaters ensures continuous hot water, even in the worst case of a unit going down. Isolation valves (included) allow for easy maintenance or service without interrupting hot water service to the rest of the building. The pre-installed (included) system controller monitors and controls the units to ensure even wear and proper operation of each unit.

With the optional wireless adapter<sup>3</sup>, you can further enhance system reliability by monitoring the units at the touch of a finger and receiving service alerts automatically.



#### **Flexibility**

The new CR offers unmatched versatility and flexibility compared against a boiler or storage system. At 30" in depth, the CR system can fit through any standard 32" doorway. Able to be installed indoors or outdoors, floormounted or wall-mounted, the possibilities for reducing building footprint are extensive. Indoor installations can be vented with PVC, CPVC, or PP, either horizontally or vertically, and convertible to allow either room air or direct vent combustion air options.

#### **Preengineered Rack Systems**

The Noritz CR Commercial Rack System has been recently redesigned for maximum performance and ease of installation. The CR is a pre-fabricated racking system for use in flat rooftop or mechanical room applications for commercial multi-systems. A new low profile design and a variety of installation options make this new rack system ideal for business owners looking to replace outdated storage tanks.

#### **Features**

#### **New Low Profile Design**

Redesigned with lower center of gravity for increased stability and easier transportation.

#### **New Wall Mount Option**

The redesigned wall mounted option allows for more space savings without sacrificing performance.

#### **Reduced Install Time**

Pre-piped condensate manifold and condensate line along with pre-wiring required for multi-systems reduces installation time.

#### **Easy Scalability**

Standardized water and gas lines allow easy connection of multiple rack systems in-line.

#### Simplified Venting

Built-in non-return valve allows for common venting up to 6 units on a single manifold without the need for external accessories.

#### **Dimensions**

Item	Item Rack			ed Main onents		Cold / Hot Water & Gas Manifold			Rack Dimensions			Weight
Number	Туре	UPC	UPC GQ- C3260WZ- S FF US		Cold	Hot	Condensate Drain Manifold	Gas Mani- folds	L	D	н	(lbs)
CR60-WH-2-LP	2 Unit Wall Hanging, LP	860003319932	0	4	0"	2"	0/4"	2"	54	17"	4.4"	050
CR60-WH-2-NG	2 Unit Wall Hanging, NG	860003319949	2	I	2"	2"	3/4"	2"	1/4"	17"	44"	259
CR60-WH-3-LP	3 Unit Wall Hanging, LP	860003319956	3	4	2"	2"	3/4"	2"	78"	17"	44"	386
CR60-WH-3-NG	3 Unit Wall Hanging, NG	860003319963	3	ı	2	2	3/4	2	78	17	44	386
CR60-FS-4-LP	4 Unit Free Standing, LP	860003319970	4	4	0"	2"	3/4"	2"	54	30"	56	444
CR60-FS-4-NG	4 Unit Free Standing, NG	860003319987	4	I	2"	2	3/4	2	1/4"	30	3/4"	444
CR60-FS-5-LP	5 Unit Free Standing, LP	850018743099	5	4	2"	2"	3/4"	2"	78"	30"	56	500
CR60-FS-5-NG	5 Unit Free Standing, NG	850018743082	5	ı	2	2	3/4	2	78	30	3/4"	560
CR60-FS-6-LP	6 Unit Free Standing, LP	817000013752	6	4	0"	0"	0/4"	0"	70"	30"	56	041
CR60-FS-6-NG	6 Unit Free Standing, NG	860003319994	б	I	2"	2"	3/4"	2"	78"	30"	3/4"	641

#### **Hot Water Supply Capacity**

	Heater	Heater	Min BTU/hr	Hot Water Capacity (GPM)							
Item Number	Qty	Configuration	Input	Max BTU Input	50°	60°	70°	80°	90°	100°	110°
CR60-WH-2-LP	2	Wall Hanging	10,000	200 000	15.7	10.1	11.2	0.0	8.7	7.8	7.1
CR60-WH-2-NG	2	In-Series	18,000	399,800	15.7	13.1	11.2	9.8	8.7	7.8	7.1
CR60-WH-3-LP	3	Wall Hanging	10,000	500 700	00.5	10.0	16.8	14.7	13.1	11.0	10.7
CR60-WH-3-NG	3	In-Series	18,000	599,700	23.5	19.6	10.8	14.7	13.1	11.8	10.7
CR60-FS-4-LP	4	Free Standing	10,000	700,000	01.0	00.1	00.4	19.6	17.4	157	140
CR60-FS-4-NG	4	2x2 Back to Back	18,000	799,600	31.3	26.1	22.4	19.6	17.4	15.7	14.2
CR60-FS-5-LP	_	Free Standing 3x2	10,000	000 500	00.0	32.7	28.0	24.5	21.8	10.0	17.0
CR60-FS-5-NG	5	Back to Back	18,000	999,500	39.2	32.7	28.0	24.5	21.8	19.6	17.8
CR60-FS-6-LP		Free Standing	10,000	1 100 400	47.0	00.0	00.0	00.4	00.1	00.5	01.4
CR60-FS-6-NG		3x3 Back to Back	18,000	1,199,400	47.0	39.2	33.6	29.4	26.1	23.5	21.4

#### **Additional Options And Accessories**



#### Wall Hanging Rack

The new wall hanging rack allows installers to accommodate for existing conduit and piping without interference, reducing additional installation time. A new floor stand also comes included which allows for easy positioning while fixing to a wall.



#### CR60 Wheel Kit

Noritz CR60 Wheel Kit is designed to simplify logistics of moving Noritz Commercial Racks from the crate to the mechanical room. Designed to last, the wheel kits are compatible to move all Noritz Commercial Rack configurations for years to come.



#### 2020 CR System Update

The updated Noritz CR Commercial Rack System brings new features designed to create a hassle free and easy installation. The CR system update comes with a redesigned gas header with built-in gas sediment traps and an additional shutoff valve, simplifying both installation and service.

## Commercial Wifi Adapter

### Real Time Data For Commercial Installations

The new Noritz NWCC-ADAPTER allows business owners and contractors to take full control of their commercial tankless system. The NWCC adapter connects with our dedicated app to give users monitoring, troubleshooting, and more. In addition, the NWCC Adapter also comes as a packaged option with a Noritz System Controller (SC-#) to get your unit running right out of the box.





#### **Features**

#### **Service Alarms**

React proactively. Prevent critical errors with warning alarms for necessary service.

#### **Multi-Site Monitoring**

Simultaneous system monitoring. Up to 6 per adapter through our dedicated dashboard.

#### **Site-Specific Notifications**

Notifications for any installation. Set your parameters and cater your alerts to your business.

#### **Alerts Directly To You**

Email and text message alerts. Get notifications across desktop and mobile.

#### Be in control

## Noritz System Controller

The Smartest Way To Control Your Heater Array In The Industry.



System Controller

### Link up to 24 Units with our System Controller Bundles

No hot water project demand is too large for our NWCC Commercial Wifi Adapter and System Controller bundles. These bundles come with everything needed to link your commercial install for up to 6, 12, or 24 tankless units.

### **How It Works**



#### Contractor Is Notified About Error Via Mobile App As Well As Desktop Alerts

The NWCC adapter utilizes our dedicated app and immediately sends this information over the web to contractors and business owners. This allows them to take action or be proactive to prevent further issues.



#### > Error Data Collected When A Problem In Your System Occurs

When problems arise in your commercial units, the Noritz NWCC adapter immediately transmits all error information.

### **Additional Features**



## Keep Tabs On What Matters

With the NWCC-Adapter you can keep track of your Noritz Commercial installation over the internet. Whether it's one site or multiple sites, the organized dashboard and alarm system will keep you updated when you need to know.



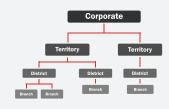
## **Custom Logic Based Alarms**

Customize when you want to get a preventative alarm to your preference. Not sure what you want to set it at? We've provided you default templates you can tweak so you can choose alarms you want to get via text or email.



## Filter And Find

Sift through information fast and effectively with custom dashboard setups and filter by the information you want to know. Want to see only the heaters with errors? Or perhaps you want to see only the heaters in a certain territory or district.



## Organize And Conquer

With the Commercial dashboard you can maintain your internal organization structure. Setup users and dashboards based off hierarchy and control who can see what.

#### EZ, NRCR & NRC







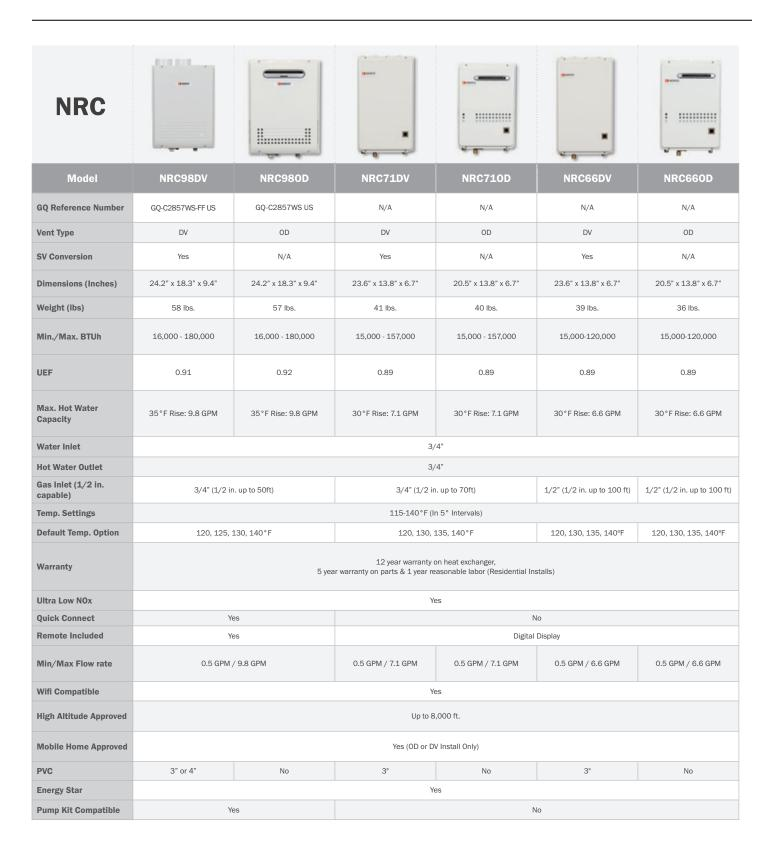




Model	EZ111DV	NRCR111DV	NRC111DV	NRC1110D	EZ98DV	NRCR92DV			
GQ Reference Number	GQ-C3260WX-FF US	GQ-C3260WXQ-FF US	GQ-C3257WX-FF US	GQ-C3257WX US	GQ-C2860WX-FF US	GQ-C2660WXQ-FF US			
Vent Type	Versatile Venting	Versatile Venting	DV OD		Versatile Venting	Versatile Venting			
SV Conversion	Yes	Yes	Yes	N/A	Yes	Yes			
Dimensions (Inches)	27" x 18.5" x 14.1"	27" x 18.5" x 14.1"	24.2" x 18.3" x 9.4"	24.2" x 18.3" x 9.4"	27" x 18.5" x 14.1"	27" x 18.5" x 14.1"			
Weight (lbs)	70 lbs.	73 lbs.	68 lbs.	66 lbs.	70 lbs.	73 lbs.			
Min./Max. BTUh	18,000 - 199,900	18,000 - 199,900	16,000-199,900	16,000-199,900	18,000 - 180,000	18,000 - 165,000			
UEF	0.96	0.96	0.91	0.91	0.96	0.95			
Max. Hot Water Capacity		35°F Rise:	: 11.1 GPM		35°F Rise: 9.8 GPM	35°F Rise: 9.2 GPM			
Water Inlet			3/4"		3/4" (1/2" up to 60 ft.)				
Hot Water Outlet			3/4"		3/4" (1/2" up to 60 ft.				
Gas Inlet (1/2 in. capable)		3/4" (1/2 in.	. up to 40 ft.)		3/4" (1/2 in. up to 50 ft.) 3/4" (1/2" up to 60 ft.)				
Temp. Settings			100-140°F (Ir	n 5° intervals)					
Default Temp. Option	N,	/A	120, 125,	130, 140°F	N,	/A			
Warranty	25 YEAR HEAT EXCHANGER, 5 year warranty on parts & 1 year reasonable labor	15 YEAR HEAT EXCHANGER, 5 year warranty on parts & 1 year reasonable labor		schanger, 5 year warranty on labor (Residential Installs)	25 YEAR HEAT EXCHANGER, 5 year warranty on parts & 1 year reasonable labor	15 YEAR HEAT EXCHANGER, 5 year warranty on parts & 1 year reasonable labor			
Ultra Low NOx			Ye	es					
Quick Connect			Ye	es					
Remote Included			Ye	es					
Min/Max Flow rate	0.5 GPM / 11.1 GPM	0.5 GPM / 11.1 GPM	0.5 GPM / 11.1 GPM		0.5 GPM / 9.8 GPM	0.5 GPM / 9.2 GPM			
Wifi Compatible			Ye	es	'	'			
High Altitude Approved	Up to 10	),000 ft.	Up to 8	3,000 ft.	Up to 10,000 ft.				
Mobile Home Approved			Yes (OD or D)	V Install Only)					
PVC	2" or 3"	2" or 3"	3" or 4"	No	2" (	or 3"			
Energy Star			Ye	es					
Pump Kit Compatible	Yes	No		Yes		No			

See page 14





	, (B)	. #9									
			-		-						
NR											
Model	NR98DVC	NR98SV	NR980D	NR83DVC	NR830D	NR660D	NR500D				
GQ Reference Number	GQ-2857WX-FFA US	GQ-2857WX-F US	GQ-2857WX US	GQ-2457WS-FFA US	GQ-2457WS US	N/A	N/A				
Vent Type	DVC	SV	OD	DVC	OD	OD	OD				
SV Conversion				N/A							
Dimensions (Inches)	23.6" x 13.8" x 9.4"	23.6" x 13.8" x 9.4"	23.6" x 13.8" x 9.4"	23.6" x 13.8" x 9.4"	23.6" x 13.8" x 9.4"	20.5" x 13.8" x 6.7"	20.5" x 13.8" x 6.7"				
Weight (lbs)	58 lbs.	54	lbs.	49 lbs.	45 lbs.	35 lbs.	32 lbs.				
Min./Max. BTUh		16,000 - 199,900		18,000 -1	80,000	15,000-140,000	15,000-120,000				
UEF				0.82							
Max. Hot Water Capacity		45°F Rise: 7.5 GPM		30°F Rise:	8.3 GPM	30°F Rise: 6.6 GPM	30°F Rise: 5.0 GPM				
Water Inlet				3/4"							
Hot Water Outlet				3/4"							
Gas Inlet (1/2 in. capable)	3	3/4" (1/2" up to 40ft)		3/4" (1/2" ເ	p to 50ft)	3/4" (1/2" up to 80ft)	1/2" (1/2" up to 100ft)				
Temp. Settings		100-140°F (In 5° Intervals)			115-14 (In 5° Int						
Default Temp. Option		1	20, 125, 130, 140°F	-		120, 130, 1	135, 140°F				
Warranty	12 y	year warranty on heat	exchanger, 5 year wa	arranty on parts & 1 yea	ar reasonable labor*	(Residential Installs	s)				
Ultra Low NOx				Yes							
Quick Connect			Yes			No	No				
Remote Included			Yes			Digital	Display				
Min/Max Flow rate		0.5 GPM / 9.8 GPM									
Wifi Compatible				Yes							
High Altitude Approved				Up to 8,000 ft.							
Mobile Home Approved	Yes	No			Yes						
PVC				No							
Energy Star				No							
Bundle Kit	Yes	N	0	Yes	N	lo	No				
Pump Kit Compatible	Yes No										

#### Commercial **Models**













		Condensing		Non-Condensing							
Model	NCC3000D	NCC300DV	NCC199CDV	NC380SV	NC199DVC	NC1990D					
GQ Reference Number	GQ-C5032WZ US	GQ-C5032WZ-FF US	GQ-C3260WZ-FF US	N/A	GQ-2857WZ-FFA US	GQ-2857WZ US					
SV Conversion	N/A	Yes	Yes	No	N/A	N/A					
Vent Type	OD	DV	DV / OD	SV	DVC	OD					
Dimensions (Inches)	32.7" x 18.9" x 14.2"	32.7" x 18.9" x 14.2"	27.0" x 18.5" x 14.1"	29.7" x 19.1" x 11.8"	23.6" x 13.8" x 11.0"	23.6" x 13.8" x 9.4"					
Weight (lbs)	10	8 lbs.	70 lbs.	106 lbs.	58 lbs.	54 lbs.					
Min./Max. BTUh	15,000 -	300,000**	18,000 - 199,900	22,500 - 380,000**	16,000 - 1	99,900					
Thermal Efficiency / UEF	Ş	7%	0.96 UEF	NG: 80% LP: 81%	0.821	JEF					
Max. Hot Water Capacity		F Rise: 2 GPM	35°F Rise: 11.1 GPM	35°F Rise: 13.2 GPM	35°FF 9.8 G						
Water Inlet		1"	3/4"	1"	3/4"	3/4"					
Hot Water Outlet		1"	3/4"	1"	3/4"	3/4"					
Gas Inlet (1/2 in. capable)	3	3/4"	3/4"	3/4"	3/4"	3/4"					
Temp. Settings	100-150	°F (In 5°F Intervals), 160,	170, 185° F	0, 185° F							
Default Temp. Option		N/A		120, 130, 140, 180°F	120, 130, 140, 185°F						
Warranty		at exchanger, 5-year war- rear reasonable labor*	10 year warranty on heat exchanger, 5 year warranty on parts & 1 year reasonable labor*		on heat exchanger, 5 year v & 1 year reasonable labor*						
Ultra Low NOx		Yes		No	Yes	3					
Quick Connect			Yes	3							
Remote Included			Yes	;							
Min/Max Flow rate	0.5 GPM	/ 13.2 GPM	0.5 GPM / 11.1 GPM	0.7 GPM / 13.2 GPM	0.5 GPM /	9.8 GPM					
High Altitude Approved	Up to	4,500 ft.	Up to 10,000 ft.		Up to 8,000 ft.						
Wifi Compatible			Yes	3							
Common Vent Capable		No	Up to 6 Units		No						
Commercial Energy Star	,	Yes		N	0						
PVC	No	Ye	es		No						
ASME	No*** No Yes No										

#### **Approvals**

Commercial









<sup>\*</sup>Refer to our warranty terms & conditions for more details.

<sup>\*\*</sup>Peier to our warranty terms & conditions for more eletains.

\*\*Disclaimer: For units with more output than 200,000 BTUh, please check with your local boiler inspector to verify if ASME is required in your state.

\*\*\*Only available for installation in the following states: California, Florida, Minnesota, and Wisconsin. Please check your local codes for details.

		Commerc	ial		Residential															
	Con	densing	Non-Con	densing				Co	ndensing				Non-Condensing							
Temp Rise (F°)	NCC300	NCC199CDV	NC380	NC199	EZ111	NRCR111	NRC111	EZ98	NRC98	NRCR92	NRC71	NRC66 NRC63-FSV	NR98	NR83	NR66	NR50				
30	13.2	11.1	13.2	9.8	11.1	11.1	11.1	9.8	9.8	9.2	7.1	6.6	9.8	8.3	6.6	5.0				
35	13.2	11.1	13.2	9.6	11.1	11.1	10.9	9.8	9.6	9.2	7.1	6.4	9.6	8.3	6.6	5.0				
40	13.2	9.8	13.2	8.4	9.8	9.7	9.3	8.6	8.4	8	7.1	5.5	8.4	7.6	5.8	5.0				
45	12.4	8.7	13.2	7.5	8.7	8.6	8.4	7.6	7.4	7.1	6.5	4.9	7.5	6.7	5.3	4.2				
50	11.6	7.8	12.2	6.7	7.8	7.8	7.4	6.9	6.7	6.4	5.8	4.4	6.7	6.1	4.6	3.9				
55	10.6	7.1	11.1	6.1	7.1	7.1	6.9	6.3	6.1	5.8	5.3	4.1	6.1	5.5	4.3	3.7				
60	9.7	6.5	10.1	5.6	6.5	6.5	6.2	5.7	5.6	5.3	4.9	3.7	5.6	5.0	3.8	3.3				
65	9.0	6.0	9.4	5.2	6.0	6	5.8	5.3	5.2	4.9	4.5	3.4	5.2	4.7	3.6	3.1				
70	8.3	5.6	8.7	4.8	5.6	5.5	5.3	4.9	4.8	4.6	4.2	3.2	4.8	4.3	3.3	2.8				
75	7.8	5.2	8.1	4.5	5.2	5.2	5.1	4.6	4.5	4.3	3.9	3.0	4.5	4.0	3.1	2.7				
80	7.3	4.9	7.6	4.2	4.9	4.8	4.6	4.4	4.2	4	3.7	2.8	4.2	3.8	2.9	2.5				
85	6.8	4.6	7.2	4.0	4.6	4.6	4.5	4.1	3.9	3.8	3.4	2.6	4.0	3.6	2.8	2.4				
90	6.5	4.4	6.8	3.7	4.4	4.3	4.1	3.8	3.7	3.6	3.2	2.5	3.7	3.4	2.6	2.2				
95	6.1	4.1	6.4	3.5	4.1	4.1	4.0	3.6	3.5	3.4	3.1	2.3	3.5	3.2	2.5	2.1				
100	5.8	3.9	6.1	3.4	3.9	3.9	3.7	3.4	3.4	3.2	2.9	2.2	3.4	3.0	2.3	2.0				

## **Temperature Rise - Combi Boilers**

	Boilers							
Temp Rise (F°)	NRCB199	NRCB180						
30	11.1	9.8						
35	10.8	9.8						
40	9.5	8.5						
45	8.4	7.5						
50	7.6	6.8						
55	6.9	6.2						
60	6.3	5.7						
65	5.8	5.3						
70	5.4	4.9						
75	5.0	4.6						
80	4.7	4.3						
85	4.4	4.0						
90	4.2	3.8						
95	4.0	3.6						
100	3.8	3.4						

Sizing Chart			N K						
MODEL	Summer Water Supp	ly (70°f)	Winter Water Supply (45°f)						
NC380		5.3 Showers At 13.2 GPM		4.2 Showers At 10.4 GPM					
NCC300		5.3 Showers At 13.2 Gpm		3.5 Showers At 8.75 GPM					
NRCR111,NRC111, NCC199, EZ111, NRCB199		4.1 Showers At 10.6 GPM		2.5 Showers At 6.2 GPM					
NRC98, NR98, NC199, EZ98, NRCB180		3.7 Showers At 9.2 GPM		2.2 Showers At 5.6 GPM					
NR83		3.3 Showers At 8.1 GPM	<b>@ @</b>	2.0 Showers At 5.0 GPM					
NRCR92,NRC71		3.1 Showers At 7.8 GPM	<b>6</b>	2.0 Showers At 4.8 GPM					
NR66, EZTR40	001	2.6 Showers At 6.6 GPM	<b>6</b>	1.5 Showers At 3.8 GPM					
NR50	<b>6</b>	2.0 Showers At 5.0 GPM	(Pa	1 Shower At 3.3 GPM					

Mandle d					Reside	ntial Mod	els					Commercial Models					
Venting Type	NR83	NR	98	NRC66	NRC71	NRC98	NRC111	EZTR40	EZ98 EZ111	NRCB	NRCR	NCC199	NC199	NCC300	NC380		
турс	DVC	DVC	sv	DV	DV	DV	DV	SVF	DV	DV	DV	CDV	DVC	DV	sv		
4" CAT III Vent			1														
5" CAT III Vent														<b>4</b>	✓		
Concentric SS Vent	<b>√</b>	√											1				
2" Flex Pipe								<b>√</b>	✓		1						
2" PVC Vent									1	1	1	1					
3" PVC Vent				1	1	1	1		1	1	1	1					
4" PVC Vent						1	1							1			

#### Length (including fittings)

D: 0:	10'	20'	30'	40'	50'	60'	70'	80'	90'	100'	125'
Pipe Size	3m	6m	9m	12m	15m	18m	21m	24m	27m	30m	38m
3/4"	360	247	199	170	151	137	126	117	110	104	92
1"	678	466	374	320	284	257	237	220	207	195	173
1 1/4"	1,390	957	768	657	583	528	486	452	424	400	355
1 1/2"	2,090	1,430	1,150	985	873	791	728	677	635	600	532
2"	4,020	2,760	2,220	1,900	1,680	1,520	1,400	1,300	1,220	1,160	1,020
2 1/2"	6,400	4,400	3,530	3,020	2,680	2,430	2,230	2,080	1,950	1,840	1,630
3"	11,300	7,780	6,250	5,350	4,740	4,290	3,950	3,670	3,450	3,260	2,890
4"	23,100	15,900	12,700	10,900	9,660	8,760	8,050	7,490	7,030	6,640	5,890

**Table 1**For less than 8" WC initial supply pressure

Maximum natural gas delivery capacity (0.5" Pressure Drop) [Schedule 40 Metallic Pipe]

Values in Table are in Cubic Feet of Gas per Hour (0.60 Specific Gravity, 0.5" Pressure Drop, inlet pressure less than 2 psi). Contact your gas supplier for BTU/Cubic Foot ratings. For simplification of your calculations, 1 Cubic Foot of Gas is approximately equivalent to 1000 BTU.

#### Length (including fittings)

D: 0:	10'	20'	30'	40'	50'	60'	70'	80'	90'	100'	125'
Pipe Size	3m	6m	9m	12m	15m	18m	21m	24m	27m	30m	38m
1/2"	454	312	250	214	190	172	158	147	138	131	116
3/4"	949	652	524	448	397	360	331	308	289	273	242
1"	1,787	1,228	986	844	748	678	624	580	544	514	456
1 1/4"	3,669	2,552	2,025	1,733	1,536	1,392	1,280	1,191	1,118	1,056	936
1 1/2"	5,497	3,778	3,034	2,597	2,302	2,085	1,919	1,785	1,675	1,582	1,402
2"	10,588	7,277	5,844	5,001	4,433	4,016	3,695	3,437	3,225	3,046	2,700
2 1/2"	16,875	11,598	9,314	7,971	7,065	6,401	5,889	5,479	1,540	4,856	4,303
3"	29,832	20,503	16,465	14,092	12,489	11,316	10,411	9,865	9,087	8,584	7,608
4"	43,678	30,020	24,107	20,632	18,286	16,569	15,243	14,181	13,305	12,568	11,139

**Table 2**For 8" WC - 10.5" WC initial supply pressure

Maximum natural gas delivery capacity (3.0" Pressure Drop)

Values in Table are in Cubic Feet of Gas per Hour (0.60 Specific Gravity, 3.0" Pressure Drop, 8.0" WC or greater supply pressure, inlet pressure less than 2 psi). Contact your gas supplier for BTU / Cubic Foot ratings. For simplification of your calculations, 1 Cubic Foot of Gas is approximately equivalent to 1000 BTU

#### Length (including fittings)

Di 0:	10'	20'	30'	40'	50'	60'	80'	100'	125'	150'	175'	200'
Pipe Size	3m	6m	9m	12m	15m	18m	24m	30m	38m	45m	53m	60m
1/2"	291	200	160	137	122	110	101	94	89	84	74	67
3/4"	608	418	336	287	255	231	212	197	185	175	155	140
1"	1,150	787	632	541	480	434	400	372	349	330	292	265
<b>1</b> 1/4"	2,350	1,620	1,300	1,110	985	892	821	763	716	677	600	543
1 <sup>1/2</sup> "	3,520	2,420	1,940	1,660	1,480	1,340	1,230	1,140	1,070	1,010	899	814
2"	6,790	4,660	3,750	3,210	2,840	2,570	2,370	2,200	2,070	1,950	1,730	1,570

For reference only. Please consult gas pipe manufacturer for actual pipe capacities.

#### Table 3

Maximum Undiluted Propane (LP) Delivery Capacity in Thousands of BTUh (0.5" WC Pressure Drop) [Schedule 40 Metallic Pipe]

	_			÷	ú			÷	R	eside	ntial I	Model	s		÷	÷						Con	nmerci	al Mo	dels	
Accessories	Part #	EZ Series	NR50	NR66	NF	R83		NR98		NR	C66	NRC		NR	C98	NRC		NRCR	NRCB	EZTR40	NCC	300	NCC199		199	NC380
		(GQ60)																					(GQ60)			
RC Outdoor Junction Box	0700757		√	✓					J		1		V		1		1					1			J	V
Universal Concentric Vent Termination Kit	PVC-UCVK	1																1	J				1			
Low Profile Vent (2")	PVC-2LPT	1																1	J				1			
Low Profile Vent (3")	PVC-3LPT	1																1	1				J			
Crossover Valve Bypass Kit	CSV-BPK																	1								
Crossover Valve	cCS-V																	1								
	IK-WV-200-3-SW-LF	٧	√	1	1	1	1	1	1	1	√	√	√	1	√	1	1	1	1	٧			1	1	1	
Lead-Free Isolation Valve Kit	IK-WV-200-3-TH-LF	1	1	√	V	1	1	V	√	1	<b>√</b>	1	1	1	√	<b>√</b>	1	√	1	1			J	√	V	
valve Kit	IK-WV-300-1-SW-LF																				٧	√				٧
	IK-WV-300-1-TH-LF																				٧	1				1
Multi-Rack System	MR-2	_					1	J	1					√	√	√	1			_	√	1	1	1	1	٧
Condensate	NC-1W	٧								1	V	1	V	V	V	1	V	1	1	٧	٧	1	J			_
Neutralizer Kit	NT20A																				1	1	J			
	PC-1S		1	1							√		V													
	PC-2S					V			√																	
	PC-2S-GRY																								√	
	PC-3S														√		1									
Pipe Cover	PC-4S-SUS																									√
	PC-5S					V			1																	
	PC-5S-GRY																								J	
	PC-7S																					1				
	PC-10S	V																V				_	J			
	QC-1	·																					•			V
Quick Connect Cable <sup>2</sup>	QC-2	7			1	1	J	J	J					1	1	1	J	1	1		J	1	J	J	J	_
		· ·	1		٧	V					1			٧	٧	· ·	٧	٧	٧		٧	٧	٧	٧		
B B	RB-510	-	٧	1		,			,		٧		1												,	
Recess Box	RB-700-1	-				1			V																1	-
	RB-900-1		12	- 12							12	12	10		√		√ 									-
	RC-7651M	<b>√</b> 1,3	<b>√</b> 3	√3	<b>√</b> 1,3	<b>√</b> 3	√3	<b>√</b> 3	√3	<b>√</b> 1,3		<b>√</b> 3	***		***			-								
Remote Controller	RC-9018M																	√3			<b>√</b> 1,3					
	QMEJ007																									<b>√</b> 1,3
Remote Controller	RC-CORD10	√¹	V	٧		<b>√</b> ¹		<b>√</b> ¹	<b>√</b> ¹	V	V	V	V	<b>√</b> ¹	√¹	<b>√</b> ¹	√¹	<b>√</b> ¹		1	√¹	<b>√</b> ¹	<b>√</b> ¹	√¹	<b>√</b> ¹	<b>√</b> ¹
Cord	RC-CORD26	٧	√	1		1		J	√	V	V	1	1	√	√	<b>√</b> 3	√3	<b>√</b> 3	V	٧	V	1	1	√	٧	√
	SC-401-6M-EXT																							<b>√</b> ⁴	<b>√</b> ⁴	
	SCU-401-24M																				<b>√</b> 4	<b>√</b> ⁴	<b>√</b> ⁴			<b>√</b> ⁴
System Controller	SCU-401-12M																				<b>√</b> 4	<b>√</b> ⁴	<b>√</b> ⁴			<b>√</b> ⁴
System Controller	SC-401-6M																				<b>√</b> 4	<b>√</b> 4	<b>√</b> 4			<b>√</b> 4
	SC-401-6M-WIFI																				<b>√</b> 4	<b>√</b> 4	<b>√</b> 4			
	SCU-401-12M-WIFI																				<b>√</b> 4	<b>√</b> 4	<b>√</b> 4			
	SCU-401-24M-WIFI																				<b>√</b> 4	<b>√</b> 4	<b>√</b> 4			
Building Management System	BMS1-SC-401-6M																				1	1	<b>√</b>	1	J	J
EZTR Optional Diffuser Kit	EZ2-DK	1																1		1						
Manifold Kit	MK-NRCB-1																		1							
Wireless Push Button Kit	WLB																	1								
Motion Sensor  Extra Transmitter	WLB-MS																	√3								
for WLB  Scale Shield	WLB-ET																	<b>√</b> 3								
Water Treatment Replacement Cartridge	SS-HB-3	1	J	J	٦.	1	٠,	J	ı	٠,	٠,	٦	√ √	J	J	٧	J	.J	1	٠ ١	٧	ı	J	J	J	J
for SS-HB-3	HBC-3		٧	٧	1	٧	V	J	٧	√	1	J	٧	٧	V	1	J	√	√ ·	٧	1	V		J	J	٧
2" SV Conversion Kit 3" SV Conversion Kit	SV-CK-2-1 SV-CK-3-1	√3								<b>√</b> 3		√3		<b>√</b> 3		√3		<b>√</b> 3	√3				√3			
4" DV to SV												4.				¥-										
Conversion Kit	SV-CK-4																				√3					
Wireless Adapter	NWC-ADAPTER	1	√	√	4	4	1	√ V	√	4	√	√	1	√	√	1	J	1		1	1	1	1	1	√	1

<sup>&</sup>lt;sup>1</sup>Included w/ heater purchase <sup>2</sup> Two units required <sup>3</sup> Must be installed indoors <sup>4</sup> Two or more units required

2 x Transmitters



#### **WLB**

Wireless On-Demand Button kit

Model Number	Description	Qty.
WLB	Wireless Push Button kit. Includes 1 receiver and 2 transmitters	1



#### **RPK-EXT**

**External Recirculation Pump** 

Model Number	Description	Qty.
RPK-EXT	External recirculation pump kit with remote <sup>2</sup> (condensing/non-condensing) <sup>1</sup>	1

<sup>1</sup>Applicable Models (both LP and NG):

NR83, NR98, NR98, NRC98, NRC111, EZ98, EZ111, EZTR50, EZTR75, NCC199

<sup>2</sup>Includes Commercial Remote for daily pump scheduling

#### Outdoor Models:

NR83OD, NR98OD, NRC98OD, NRC111OD, EZ98DV/EZ111DV (with Outdoor Vent Cap)

\*RPK-EXT must be installed INDOORS ONLY



#### SS

Scale Shield Water Treatment

Model Number	Description	Qty.
SS-HB-3	Water treatment for all residential models and combi models w/ 1 unit	1
HBC-3	Replacement cartridge for SS-HB-3	1



#### WLB-MS

Wireless Motion Sensor

1 x Wireless Motion Sensor

Model Number	Description	Qty.
WLB-MS	Wireless Motion Sensor (WLB Required; Sold Separately)	1



#### **WLB-ET**

Extra Transmitter for WLB

1 x Transmitter

Model Number	Description	Qty.
WLB-ET	Additional transmitter for WLB on-demand button kit. (WLB Required; Sold Separately)	1

IK-WV-200-3-SW-LF IK-WV-200-3-TH-LF







#### IK-WV

Isolator Valve Kit

Model Number	Description	Qty.
IK-WV-200-3-SW-LF	Lead free 3/4" sweat iso valve kit w/ male 500K BTUh pressure relief valve	1
IK-WV-200-3-TH-LF	Lead free 3/4" threaded iso valve kit w/ male 500K BTUh pressure relief valve	1
IK-WV-300-1-SW-LF	Lead Free 1" sweat iso valve kit with male 500K BTUh Pressure Relief Valve for NC380 & NCC300	1
IK-WV-300-1-TH-LF	Lead Free 1" threaded iso valve kit with male 500K BTUh; Pressure Relief Valve for NC380 & NCC300	1





#### NC-1W / NT20A

Condensate Neutralizer Kit (External)

Model Number	Description	Qty.
NC-1W	Residential condensate neutralizer kit for NRC111, NRC98, NRC711, NRC66, EZTR40, EZ98, EZ111, NRCB, and NRCR	1
NT20A <sup>1</sup>	Commercial condensate neutralizer kit for NC199, NCC199CDV, and NCC300 series	1

<sup>&</sup>lt;sup>1</sup>NT20A for commercial only



PC-#

Pipe Cover

Model Number	Description	Qty.
PC-1S	Pipe Cover (NRC66, NRC71, NR50, NR66)	1
PC-2S	Pipe Cover (NR98SV/OD, NR83OD)	1
PC-2S-GRY	Stone gray pipe cover for NC199OD	1
PC-3S	Pipe cover (NRC98DV/OD & NRC111DV/ OD)	1
PC-4S-SUS	Stainless steel PC for NC380SV	1
PC-5S	Pipe cover for NR98DVC & NR83DVC	1
PC-5S-GRY	Stone gray pipe cover for NC199DVC	1
PC-7S	Pipe cover for NCC300 OD/DV	1
PC-10S	Pipe cover for NRCR, EZ Series (GQ60 Models), and NCC199CDV (GQ60 Model)	1

## **QC-#**Quick Connect Cable



Model Number	Description	Qty.
QC-1	Quick connect cable for NC3801	1
QC-2	Quick connect cable (NR83, NR98, NRC111, NRC98, NCC199, NC199, EZ98, EZ111, NCC300, NRCR)	1

<sup>&</sup>lt;sup>1</sup>Up to 2 units only



## **DSCL-KIT**Noritz Descale Kit

Model Number	Description	Qty.
DSCL-KIT	Noritz Descale Kit includes:  - 5 gal. bucket w/ lid (qty 1)  - Submersible pump (qty 1)  - 5 ft. hoses (qty 2)	1



Commercial Multi-Rack System



Model Number	Description	Qty.
MR-2	Commercial multi-rack system <sup>1</sup>	1

<sup>1</sup>Fits 2 heaters, front and back Refer to page 18 for complete accessories compatibility chart.



### RC-# Remote Controller

Model Number	Description	Qty.
RC-7651M	Remote controller (all residential models)	1
RC-9018M	Commercial remote controller (Excluding NC380)/ NRCR Controller	1

Remotes will require a remote cord



**RB-#** Recess Box

Model Number	Description	Qty.
RB-510	Recess box for NRC66, NR50, NR66, NRC71	1
RB-700-1	Recess box for NR98 and NR83	1
RB-900-1	Recess box for NRC111 and NRC98	1

For OD models only



#### RC-CORD#

Remote Controller Cord

Model Number	Description	Qty.
RC-CORD10	10 feet in length	1
RC-CORD26	26 feet in length	1



#### **MK-NRCB-1** Manifold Kit

Model Number	Description	Qty.
MK-NRCB-1	Manifold kit for NRCB model	1



#### **NWC-ADAPTER**

Wireless Adapter

Model Number	Description	Qty.
NWC-ADAPTER	Wireless adapter (NAW-1 US) for current tankless models	1

Not compatible with NRCB models.

Refer to page 29 for complete accessories compatibility chart.



#### **NWCC-ADAPTER**

Commercial Wireless Adapter

Model Number	Description	Qty.
NWCC-ADAPTER	Wireless adapter for current commercial tankless models	1





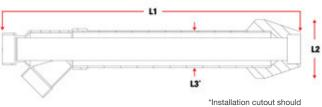
Model Number	Description	Qty.
SC-401-6M	System controller for up to 6 units for the NCC199, NCC300 & NC380 series	1
SCU-401-12M	System controller for up to 12 units for the NCC199, NCC300 & NC380 series	1
SCU-401-24M	O1-24M System controller for up to 24 units for the NCC199, NCC300, & NC380 series	
SC-401-6M-EXT	System controller for up to 6 units for the NC199	
SC-401-6M-WIFI	System controller bundle w/ NWCC Adapter and System Controller for NCC199CDV (6 units)	1
System controller bundle w/ NWCC  SCU-401-12M-WIFI  Adapter and System Controller for NCC199CDV and NCC300 (12 units)		1
SCU-401-24M-WIFI	System controller bundle w/ NWCC Adapter and System Controller for NCC199CDV (24 units)	1



#### **PVC-#CT**

PVC Concentric horizontal termination kit

Model Number	Description	L1	L2	L3	Qty.
PVC-2CT	2" PVC Concentric Termination	41"	7.38"	3.5"	1
PVC-3CT	3" PVC Concentric Termination	48"	8.75"	4.5"	1



be at least 1/2" larger than dimension L3

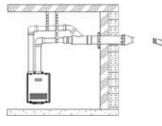
#### DIAGRAM:

Horizontal Configuration



DIAGRAM:

PVC-3CT (3") or PVC-2CT (2")






#### **PVC-UCVK**

Universal Concentric Vent Termination Kit

Model Number	Description	L1	L2	L3	Qty.
PVC-UCVK	Universal Concentric Vent Termination Kit	31"	20"	4.5"	1





**PVC-#LPT** Low Profile Vent

Model Number	Description	L1	L2	Qty.
PVC-2LPT	Low Profile Vent (2")	2.37"	2.37"	1
PVC-3LPT	Low Profile Vent (3")	3.50"	3.38"	1



**PVT-HL** Plastic Horizontal Termination

Model Number	Description	L1	L2	Qty.
	2" PVC <sup>2</sup>			
PVT-HL <sup>1</sup>	3" PVC	7.5"	2.0"	6
	4" PVC			

<sup>&</sup>lt;sup>1</sup>Not approved for Canada <sup>2</sup>Needs 2" reducer

#### SV-CK-2-1

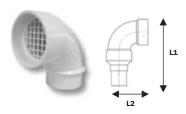


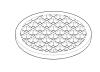
SV-CK-3-1

SV-CK-#-1

2" and 3" SV Conversion Kit

Model Number	Description	L1	L2	Qty.
SV-CK-2-1	2" SV Conversion Kit	3.88"	2.37"	1
SV-CK-3-1	3" SV Conversion Kit	3.56"	3.48"	1



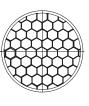



SV-CKM-23

DV to SV Conversion Kit

Model Number	Description	L1	L2	Qty.
SV-CKM-23	2" or 3" (Screen Only)	-	-	1





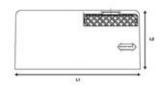


**VT#-PVCS** 

PP or Stainless Steel Bird Screen for PVC Termination

Model Number	Description	L1	L2	Qty.
VT2-PVCS	2" Polypropylene (White)	2"	3"	6
VT3-PVCS	3" Stainless Steel	2.8"	3"	6
VT4-PVCS	4" Stainless Steel	4.5"	3"	6





VC-#

Outdoor vent cap

Model Number	Venting Series	L1	L2	Qty.
VC-6-1 <sup>1</sup>	Outdoor vent cap for DV Models (EZ, NRCR, and CDV)	10.9"	5.1"	1
VCK-NRCB	Outdoor conversion kit for DV models including NRCB boiler	10.4"	5.3"	1
VC-132	Outdoor vent cap for SV Model including NC380	18.9"	7.6"	1



PRC-1

Plastic Rain Cap

Model Number	Description	L1	L2	Qty.
PRC-1 <sup>1</sup>	2" (EZ98, EZ111, NCC199CDV)  3" (For NRC111, NCC199, NRC98, NRC71, NRC66, NRCB, & NCC199CDV)	7.7"	6.2"	1
	4" (For NRC111, NCC199, NRC98, NCC300)			

<sup>1</sup>Not approved for Canada



#### CR#-PVC

Cosmetic Ring

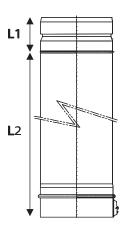
Model Number	Description	
CR3-PVC	3" Cosmetic ring for PVC	
CR4-PVC	4" Cosmetic ring for PVC	1

#### **VP#-#STR**

Rigid vent pipe stainless steel single-wall

Model Number	Venting Series	L1	L2	Qty.
VP4-6STR	4" SUS	2.1"	6"	6
VP4-12STR	4" SUS	2.1"	12"	6
VP4-24STR	4" SUS	2.1"	24"	6
VP4-36STR	4" SUS	2.1"	36"	6
VP4-48STR	4" SUS	2.1"	48"	6
VP5-6STR	5" SUS	2.7"	6"	6
VP5-12STR	5" SUS	2.7"	12"	6
VP5-24STR	5" SUS	2.7"	24"	6
VP5-36STR	5" SUS	2.7"	36"	6
VP5-48STR	5" SUS	2.7"	48"	6



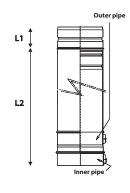


#### VP#-#ADJ

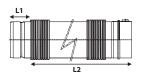
Adjustable vent pipe stainless steel single wall

Model Number	Venting Series	L1	L2	Qty.
VP4-9.4ADJ	4" SUS	2.1"	6.8 - 9.1"	6
VP4-13.4ADJ	4" SUS	2.1"	9.5 - 14.6"	6
VP4-21.4ADJ	4" SUS	2.1"	15.4 - 26.5"	6
VP4-60ADJ	4" SUS	2.1"	36-60"	6
VP5-9.4ADJ	5" SUS	2.7"	6.8 - 9.1"	6
VP5-13.4ADJ	5" SUS	2.7"	9.5 - 14.6"	6
VP5-21.4ADJ	5" SUS	2.7"	15.4 - 26.5"	6









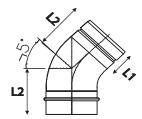
#### VP#-18FLEX

Semi-flexible vent pipe stainless steel single wall

Model Number	Venting Series	L1	L2	Qty.
VP4-18FLEX	4" SUS	2.1"	16.75"	6
VP5-18FLEX	5" SUS	2.1"	16.75"	6

4" SUS	For NR98SV
5" SUS	For NC380 Series
Concentric SUS	For DVC Series



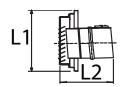


#### **VP#-45ELB**

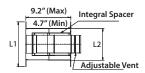
 $45\,^\circ$  Vent pipe elbow stainless steel single-wall

Model Number	Venting Series	L1	L2	Qty.
VP4-45ELB	4" SUS	2.1"	4.0"	6
VP5-45ELB	5" SUS	2.7"	5.4"	6





60



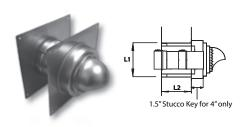
**VT#-SL**Vent pipe termination w/ louver stainless steel single-wall

Model Number	Venting Series	L1	L2	Qty.
VT4-SL	4" SUS	7.4"	3.2"	6
VT5-SL	5" SUS	7.4"	3.7"	6

#### WT#

Vent pipe wall thimble stainless steel single-wall

Model Number	Venting Series	L1	L2	Qty.
WT4	4" SUS	10"	7"	1
WT5	5" SUS	12.2"	10.7"	1



WT4-H-#

Adjustable wall thimble w/ termination stainless steel single-wall vent pipe

Model Number	Venting Series	L1	L2	Qty.
WT4-H-8-1	4" SUS	5.8"	4.1 - 7.8"	1
WT4-H-14-1	4" SUS	5.8"	7.8" - 14"	1

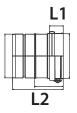


#### **SS to PVC Vent Adapters**

4" Adapter

Model Number	Description	
VK4-PVC2SUS	Convert from 4" for PVC to 4" single-wall stainless steel venting	1
PVC4XVP5-ADAPT	4" for PVC to 5" stainless steel vent adapter (NCC300)	1





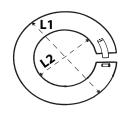
#### **VP4-ADAPT-1**

Appliance adapter vent pipe stainless steel single-wall

Model Number	Venting Series	L1	L2	Qty.
VP4-ADAPT1	4" SUS	1.2"	4.9"	6

<sup>\*</sup>Only used with non-Noritz units to use with our VP4 venting.

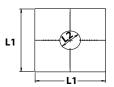




**CR#**Stainless steel cosmetic ring

Model Number	Venting Series	L1	L2	Qty.
CR4-SUS	4" SUS	7.2"	4.3"	1
CR5-SUS	Concentric and 5" SUS	9.9"	5.4"	1

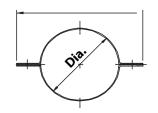




**FS#**Stainless steel fire stop

Model Num	ber	Venting Series	L1	L2	Qty.
FS4		4" SUS	18"	4.4"	6
FS5		5" SUS	20.4"	5.4"	6

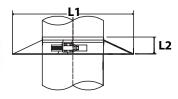




**SC#**Stainless steel support clamp

Model Number	Venting Series	Dia.	L2	Qty.
SC4	4" SUS	6"	-	5 Sets
SC5	5" SUS	7"	-	5 Sets



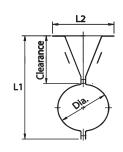


**SCR#**Storm collar ring

Model Number	Venting Series	L1	L2	Qty.
SCR4-1	4"	9"	6"	1
CSCR-1	Concentric and 5" SUS	9.1"	4"	6

4" SUS	For NR98
5" SUS	For NC380 Series
Concentric SUS	For DVC Series

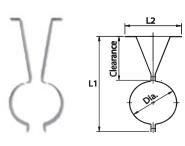




**SS5-#** 

5" and concentric SUS venting series stainless steel support straps

Model Number	Clearance	L1	L2	Qty.
SS5-1	1"	6.8"	6"	5 Sets
SS5-2	2"	7.8"	6"	5 Sets
SS5-4	4"	9.8"	6"	5 Sets
SS5-6	6"	11.8"	6"	5 Sets



**SS4-#** 

4" SUS venting series stainless steel support straps

Model Number	Clearance	L1	L2	Qty.
SS4-1	1"	5.7"	4.7"	5 Sets
SS4-2	2"	6.6"	4.7"	5 Sets
SS4-4	4"	8.7"	4.7"	5 Sets
SS4-6	6"	10.7"	4.7"	5 Sets



#### **BG-DVC-#**

Stainless steel bug guard

Model Number	Venting Series	Description	Qty.
BG-DVC-H	Concentric SUS	Horizontal	1
BG-DVC-V	Concentric SUS	Vertical	1

Image and drawing shown: BG-DVC-V



#### FP-5-OUT

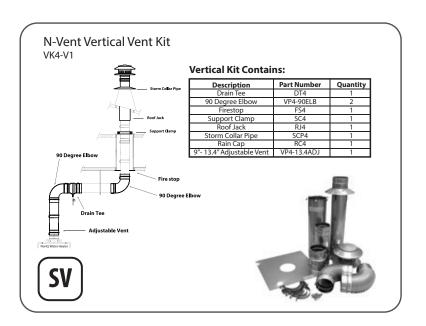
Stainless steel face plates

Model Number	Venting Series	L1	L2	Qty.
FP-5-OUT	Concentric SUS	6.7"	8.7"	1

4" SUS	For NR98
5" SUS	For NC380 Series
Concentric SUS	For DVC Series

**VK4-V1**Vent Pipe Vertical Kit (Stainless steel single wall)

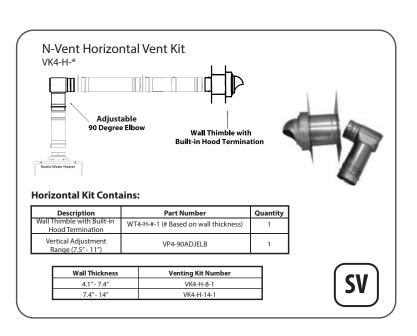
Model Number	Venting Series	Qty.
VK4-V1	4" SUS	1



## **VK4-H-#-1**Vent Pipe Horizontal Kit (Stainless steel single wall)

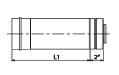
Model Number	Venting Series	Qty.
VK4-H-8-1	4" SUS <sup>1</sup>	1
VK4-H-14-1	4" SUS <sup>2</sup>	1

- <sup>1</sup> 4.1 7.4" Wall thickness
- <sup>2</sup> 7.4 14" Wall thickness



4" SUS For NR98
-----------------



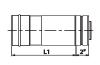


#### CVP-#STR

Rigid vent pipe stainless steel double-wall

Model Number	Venting Series	L1	L2	Qty.
CVP-4STR	Concentric SUS	3.3"	-	5 Sets
CVP-12STR	Concentric SUS	11.8"	-	5 Sets
CVP-24STR	Concentric SUS	23.6"	-	5 Sets
CVP-36STR	Concentric SUS	35.4"	-	5 Sets



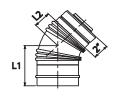


#### CVP-#ADJ

Adjustable vent pipe stainless steel double-wall

Model Number	Venting Series	L1	L2	Qty.
CVP-11ADJ	Concentric SUS	8.3 - 11.2"	-	6
CVP-16ADJ	Concentric SUS	11 - 16.7"	-	6
CVP-40ADJ	Concentric SUS	22.8 - 40.6"	-	6





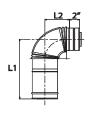
#### CVP-45ELB

45° Vent pipe elbow - Stainless steel double-wall

Model Number	Venting Series	L1	L2	Qty.
CVP-45ELB <sup>1</sup>	Concentric SUS	5.3"	2.2"	6

<sup>&</sup>lt;sup>1</sup> Non-Flexible



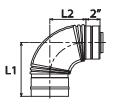


#### **CVP-90ADJELB**

 $90\,^\circ$  Adjustable vent pipe elbow - Stainless steel double-wall

Model Number	Venting Series	L1	L2	Qty.
CVP-90ADJELB	Concentric SUS	12.6 - 15.8"	4.9"	6





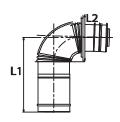
#### **CVP-90ELB**

90° Vent pipe elbow - Stainless steel double-wall

Model Number	Venting Series	L1	L2	Qty.
CVP-90ELB <sup>1</sup>	Concentric SUS	8.1"	4.9"	6

<sup>&</sup>lt;sup>1</sup> Non-Flexible



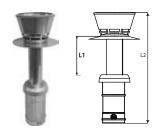


#### **CWF-90ELB**

90° Adjustable vent pipe elbow w/ wall flange - Stainless steel double-wall

Model Number	Venting Series	L1	L2	Qty.
CWF-90ELB	Concentric SUS	12.6 - 15.8"	8.7"	6

Concentric SUS For DVC Series
-------------------------------



#### CRCAI-1-F

Vent pipe rain cap - Stainless steel double-wall

Model Number	Venting Series	L1	L2	Qty.
CRCAI-1-F	Concentric SUS	10.6"	26.5"	1





**CWF-F** 

Vent pipe w/ wall flange - Stainless steel double-wall

Model Number	Venting Series	L1	L2	Qty.
CWF-F	Concentric SUS	2"	8.7"	6



Note the venting has changed. Before installation, confirm the termination piece ordered on the table below. If a vent termination piece from the "Existing Vent Kit" column is being utilized, a CVP-ADAPT-M2M (Fig 1) adapter must be utilized. If a vent termination from the "New Vent Kit" column is utilized, no adapter is necessary.

HORIZONTAL	CVK-H CVK-H2 CWF	NEW VENT KIT CVK-H-F CVK-H2-F CWF-F
VERTICAL	CRCAI-1	CRCAI-1-F

#### **CVP-ADAPT-M2M**

Concentric vent pipe male to male - stainless steel double-wall

Model Number	Venting Series	L1	L2	Qty.
CVP-ADAPT-M2M	Concentric	5"	5.5"	1

Newest heater models. Version 1 venting.



Note the venting has changed. Before installation, confirm the unit ordered on the table below. If a vent termination piece from the "Existing Unit" column is being utilized, a CVP-ADAPT-F2F (Fig 1) adapter must be utilized. If a vent termination from the "New Unit" column is utilized, no adapter is necessary.

EXISTING UNIT	NEW UNIT
NR83-DVC	NR83DVC (GQ-2457WS-FFA US
NR98-DVC	NR98DVC (GQ-2857WX-FFA US
NR981-DVC	NC199DVC (GQ-2857WZ-FFA U
NC199-DVC	
VC1991-DVC	

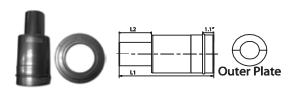
#### **CVP-ADAPT-F2F**

Concentric vent pipe adapter female to female - stainless steel double-wall

CVP-ADAPT-F2F	Concentric	5"	7.5"	1
Model Number	Venting Series	L1	L2	Qty.

Prior heater models. Version 2 venting.

Concentric SUS For DVC Series



#### **CVT-S**

Straight termination w/ bird screen - Stainless steel double-wall vent pipe

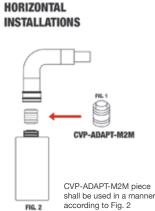
Model Number	Venting Series	L1	L2	Qty.
CVT-S	Concentric SUS	11"	3.9"	6

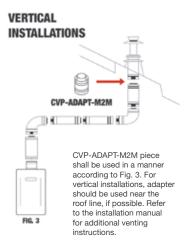


#### **CWT-H**

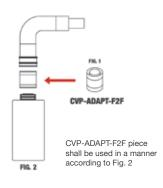
Builder's edition wall thimble - Galvalume double-wall vent pipe

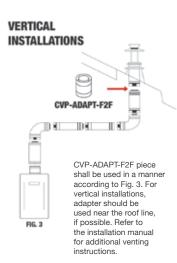
Model Number	Venting Series	L1	L2	Qty.
CWT-H	Concentric	Min 3.5"	1.5"	1



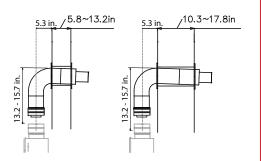


### HORIZONTAL INSTALLATIONS





#### **Horizontal - Kits**



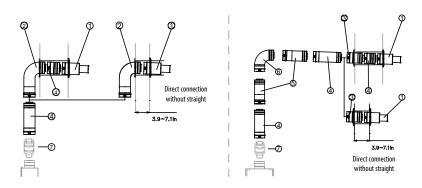
Standard Wall Kit Includes inner & outer plates CVK-H-F

Wall Thickness Range From 5.8"-13.2" Thick Wall Kit Includes inner & outer plates **CVK-H2-F** 

Wall Thickness Range From 10.3"-17.8"



#### Horizontal - Build your own



No	1	2	3	4	5	6	7
Description	Straight Bird Screen w/ Outer Plate	90° Adj w/ Wall Flange	Straight Vent Pipe w/Wall Flange	Straight	Adjustable	45/ 90 Degree	M2M
Part Number	CVT-S	CWF-90ELB	CWF-F	CVP- 4/12/24/36STR	CVP- 11/16/40ADJ	CVP- 45/90ELB	CVP-ADAPT-M2M

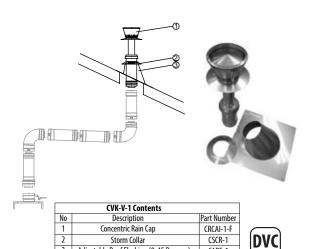
#### CVK-H-F

Vent pipe horizontal kit - Stainless steel double-wall

Model Number	Venting Series	Qty.
CVK-H-F	Concentric SUS <sup>1</sup>	1
CVK-H2-F	Concentric SUS <sup>2</sup>	1



<sup>&</sup>lt;sup>2</sup> (10.3 - 17.8" Wall thickness)



CVK-V-1-F
Vent pipe vertical kit - Stainless steel double-wall

3 Adjustable Roof Flashing (0-45 Degrees)

Model Number	Venting Series	Qty.
CVK-V-1-F	Concentric SUS <sup>1</sup>	1

CARF-1



	Snorkel Kit (CVK-SNRK) Contents				
PCS	Description	Part #			
1	Snorkel case top	SNRK-C1			
2	Snorkel case bottom	SNRK-C2			
3	Concentric 11" adjustable vent pipe	CVP-11ADJ			
4	Concentric 16" adjustable vent pipe	CVP-16ADJ			
5	Concentric snorkel termination elbow	CVT-SNRK-90ELB			
6	Concentric 90 degree elbow	CVP-90ELB			
7	Concentric 90 degree adjustable elbow	CVP-90ADJELB			
8	Adjustable support strap	SS5-3ADJ			
9	Screw set	S-12			
10	Concentric vent pipe, male to male	CVP-ADAPT-M2M			





#### CVK-SNRK-F

Vent pipe horizontal snorkel kit - Stainless steel double-wall

Model Number	Venting Series	Qty.
CVK-SNRK-F	Concentric SUS	1

<sup>1 (5.8 - 13.2&</sup>quot; Wall thickness)



# **Support Site & Parts Ordering**

## Get Certified Parts For Any Noritz Repair. Period.

Our newly redesigned support page is your go-to source for all technical specs and support documents for all Noritz tankless water heaters.

One of the biggest updates we're excited to share is the addition of parts ordering online! Find all the parts you need, available 24/7 to order. Stock your truck with all those necessary parts today!

Visit SUPPORT.NORITZ.COM



### Parts Ordering Online

Get the parts you need 24/7. Our new parts ordering feature saves time and minimizes waiting when you need it most. Keep your parts stocked and ready for any scenario.



#### Technical Literature

Our technical literature page offers owners a vast library of documents for each heater including spec sheets, owner's guides, install manuals, parts lists, and certification documents.



#### Part Search Tool

Allows you to search for parts easily. Access a complete overview of technical spec info, installation, accessories, approvals, & warranty.



### Warranty Calculator

This calculator is designed to approximate the length of your warranty terms. Now more precise when you add an installation date or maintenance monitor data.



# NORITZ°


#### **Hone Your Craft**

Noritz prides itself in providing our installers all the tools necessary to make every install a great one. Noritz University provides a library of resources available online, along with live virtual events on a number of products and topics every week.

In addition, Noritz online training courses are available to everyone who wants to learn more about the ins and outs of our tankless water heaters at their own pace. From domestic units to combination boilers, our courses are designed to deepen your knowledge of Noritz tankless technology.

#### **Available Online Courses Include:**

- R1 training
- Noritz tankless models with pump
- EZTR bundles
- Combination boilers



Noritz is excited to introduce ProCard+! Available as an upgrade to our existing ProCard, this new subscription-based program brings you even more qualified leads as well as tools to expand your business with Noritz, the industry's most trusted line of tankless water heaters.

#### **Get More Leads**

With ProCard+, installers receive even more qualified leads, thanks to our new and improved lead retrieval system.



#### Business Profile +



ProCard+ users enjoy access to our Business Profile Plus, a customizable profile page with additional pictures, reviews and business information.



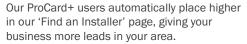
#### Custom

#### **Prequalifying Questions**

Gain quick access to customer information with customizable questionnaires and photo submissions.



#### Rise to the Top



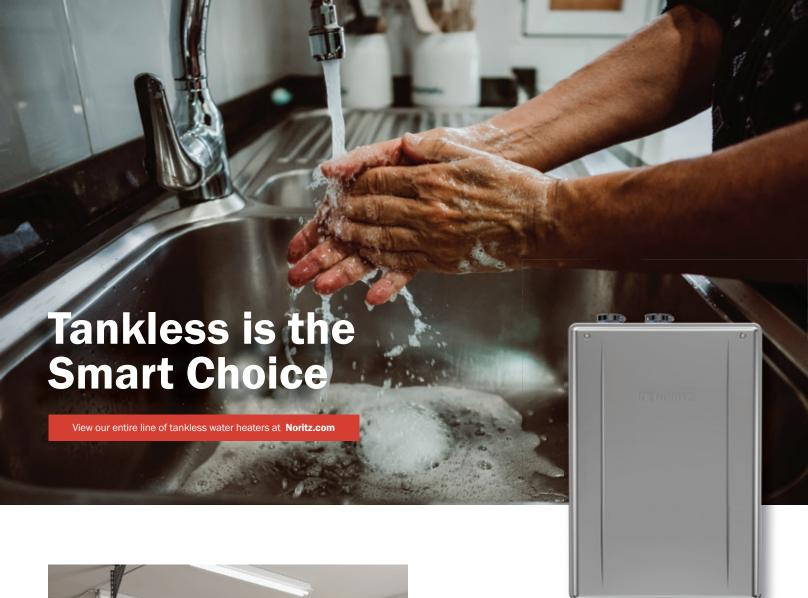


To register or to get more information about our ProCard+ program, email us at ProPlus@Noritz.com

#### **Take Your Business** To The Next Level

ProCard+ brings even more benefits to contractors looking to expand their business and service even more customers in their area.

	PROCARD	PROCARD+	
Get Listed on our Contractor Finder	<b>✓</b>	<b>✓</b>	
Register Warranties	<b>√</b>	✓	
Get Leads	✓	<b>✓</b>	
Advanced Business Profile	-	<b>✓</b>	9
Higher Ranking on Contractor Finder	-	1	
Improved Lead Retrieval System	-	<b>✓</b>	1
Customize Prequalifying Questions for Customers	-	1	
		100/00	





Noritz is on the forefront of the tankless industry by pushing the limits of our technology to develop the most reliable and efficient products on the market. Combined with our world-class customer service, Noritz is the first choice in tankless water heating, giving installers peace of mind when choosing a tank replacement.



11160 Grace Avenue Fountain Valley, CA 92708

Phone:

1-866-766-7489

Tech Support Hours:

Monday - Friday
5am - 6pm PST
Sat-Sun
7am - 4pm PST

7am - 4pm PST

Follow us on social media

@NORITZAMERICA





